
30kW POWER TVS COMPONENT

RTCA DO-160G COMPLIANT PRODUCT



DESCRIPTION

The P30KP Series, are discrete 30,000 Watt, silicon transient voltage suppressors (TVS) designed for use in applications where large voltage transients can permanently damage voltage sensitive components and equipment.

The P30KP series is available in voltages ranging from 30V to 360V with 5 percent and 10 percent tolerances. Both tolerances are referenced to the power supply output or operating voltage level. This series is compatible with IEC 61000-4-5 (Surge) requirements.

FEATURES

• RTCA DO-160G COMPLIANT PRODUCT

- Compatible with IEC 61000-4-5 (Surge): 48A, 8/20μs L3(Line-Ground), L4(Line-Line) & L1 (Power)
- 30,000 Watts Peak Pulse Power per Line (tp = $10/1000\mu s$)
- Unidirectional and Bidirectional Configurations
- Easy Mounting to Printed Circuit Board
- tClamping (0V to V_{BR} Min.) < 1 x 10^{-12} seconds theoretical
- Available in Multiple Voltages Ranging From 30V to 260V

MECHANICAL CHARACTERISTICS

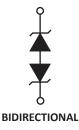
- Molded Case
- Approximate Weight: 5 grams
 Leaded Devices: Tin-Lead Plating
 Lead-Free Devices: Pure-Tin Plating
 Solder Reflow Temperature: 240-245°C
- Flammability Rating UL 94V-0

APPLICATIONS

- · Relay Drives
- Motor (Start/Stop) Back EMF Protection
- Module Lightning Protection
- · Secondary Lightning Protection for AC/DC

CIRCUIT DIAGRAMS







TYPICAL DEVICE CHARACTERISTICS

RTCA DO-160G COMPLIANT PRODUCT

MAXIMUM RATINGS @ 25°C Unless Otherwise Specified					
PARAMETER	SYMBOL	VALUE	UNITS		
Peak Pulse Power (tp = 10/1000μs) - See Figure 1	P _{PP}	30,000	Watts		
Forward Surge Rating - 1/120 seconds - See Note 2	I _F	200	Amps		
Steady State Power Dissipation	P _p	1.0	Watts		
Storage Temperature	T _{stg}	-55 to 150	°C		
Operating Temperature	T _L	-55 to 150	°C		

ELECTRICAL CHARACTERISTICS PER LINE @ 25°C Unless Otherwise Specified							
PART NUMBER (Notes 1 - 2)	RATED STAND-OFF VOLTAGE	BREAKDOWN VOLTAGE		AND-OFF VOLTAGE LEAKAGI	MAXIMUM LEAKAGE CURRENT	MAXIMUM CLAMPING VOLTAGE (Fig. 2)	TEMPERATURE COEFFICIENT OF V _(BR)
	V _{WM} VOLTS	MIN V _(BR) VOLTS	@I _т mA	@V _{wм} Ι _D μΑ	@ 10/1000μS V _c @ Ι _{ρρ}	qV _(BR) mV/°C	
P30KP30A	30.0	33.3	50	5000	55.2V @ 543.0A	34	
P30KP33A	33.0	36.7	50	5000	58.6V @ 512.0A	39	
P30KP36A	36.0	40.0	50	2000	61.8V @ 485.0A	41	
P30KP43A	43.0	47.8	50	1000	73.0V @ 410.0A	50	
P30KP48A	48.0	53.3	5	250	77.4V @ 388.0A	56	
P30KP54A	54.0	60.3	5	20	91.4V @ 331.5A	62	
P30KP58A	58.0	64.4	5	20	92.4V @ 325.0A	68	
P30KP64A	64.0	71.1	5	10	104.0V @ 294.0A	76	
P30KP70A	70.0	77.8	5	10	109.0V @ 274.0A	83	
P30KP75A	75.0	83.3	5	10	119.4V @ 251.0A	89	
P30KP78A	78.0	87.10	5	10	129.0V @ 234.9A	92	
P30KP85A	85.0	94.4	5	10	139.0V @ 216.0A	105	
P30KP90A	90.0	100.0	5	10	147.0V @ 206.0A	109	
P30KP100	100.0	111.0	5	10	179.0V @ 168.0A	134	
P30KP100A	100.0	111.0	5	10	162.0V @ 186.0A	121	
P30KP130A	130.0	144.0	5	10	209.0V @ 142.0A	157	
P30KP160A	160.0	178.0	5	10	252.6V @ 119.0A	195	
P30KP170A	170.0	189.0	5	10	274.0V @ 110.0A	207	
P30KP180A	180.0	200.0	5	10	291.0V @ 104.0A	230	
P30KP220A	220.0	245.0	5	10	356.0V @ 84.0A	269	
P30KP260A	260.0	289.0	5	10	416.0V @ 72.0A	317	

NOTES

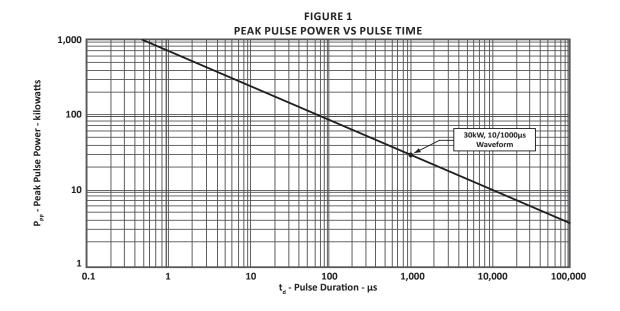
05315.R10 5/19 Page 2 ISO 9001: 2015 CERTIFIED

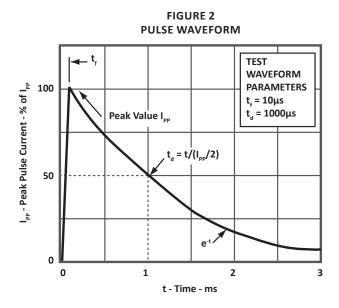
^{1.} Part numbers shown are unidirectional devices. Add a "CA" suffix to specify bidirectional devices, such as P30KP30<u>CA</u>. Devices shown are prefered voltages. Contact factory for additional voltages.

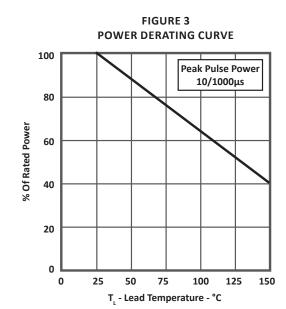
^{2.} V_F = 15 Volts @ 200A, 8.3ms(1/2 Sine Wave) - *Unidirectional devices only*.

TYPICAL DEVICE CHARACTERISTICS

RTCA DO-160G COMPLIANT PRODUCT

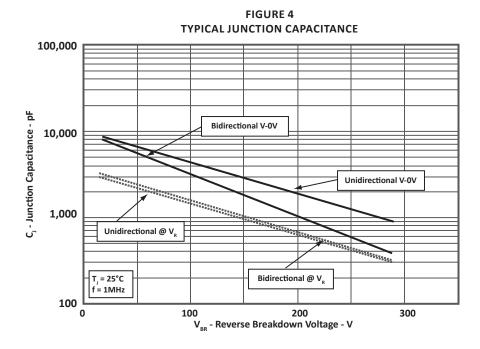






TYPICAL DEVICE CHARACTERISTICS

RTCA DO-160G COMPLIANT PRODUCT





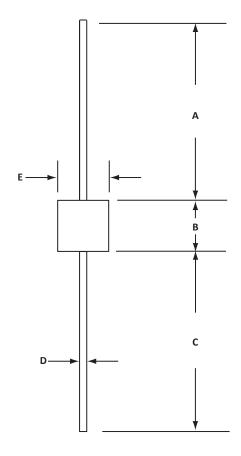
AXIAL LEAD(MOD) PACKAGE INFORMATION

RTCA DO-160G COMPLIANT PRODUCT

OUTLINE DIMENSIONS					
DIM	MILLIMETERS		INCHES		
DIM	MIN	MAX	MIN	MAX	
Α	25.4	-	1.00	-	
В	9.27	9.77	0.365	0.385	
С	25.4	-	1.00	-	
D	1.20 DIA.	1.30 DIA.	0.048 DIA.	0.052 DIA.	
Е	5.96	6.47	0.235	0.255	

NOTES

1. Dimensions are exclusive of mold flash and metal burrs.



ORDERING INFORMATION					
BASE PART NUMBER (xx = Voltage)	LEADFREE SUFFIX	TAPE SUFFIX	QTY/REEL	REEL SIZE	TUBE QTY
P30KPxx	n/a	n/a	n/a	n/a	n/a
P30KPxxA	n/a	n/a	n/a	n/a	n/a
P30KPxxCA	n/a	n/a	n/a	n/a	n/a
NOTES 1. Marking on Part - logo, part number, date code and positive terminal marked with band(unidirectional only). 2. Lead-free: Pure-Tin plating.			MARKING DIAGRAM		

COMPANY INFORMATION

RTCA DO-160G COMPLIANT PRODUCT

COMPANY PROFILE

In business more than 25 years, ProTek Devices™ is a privately held semiconductor company. The company offers a product line of overvoltage protection and overcurrent protection components. These include transient voltage suppressor array (TVS arrays) avalanche breakdown diode, steering diode TVS array and electronics SMD chip fuses. These components deliver circuit protection in electronic systems from numerous overvoltage and overcurrent events. They include lightning; electrostatic discharge (ESD); nuclear electromagnetic pulses (NEMP); inductive switching; and electromagnetic interference (EMI) / radio frequency interference (RFI). ProTek Devices also offers LED wafer die for ESD protection and related high frequency products. ProTek Devices is ISO 9001:2015 certified.

CONTACT US

Corporate Headquarters

2929 South Fair Lane Tempe, Arizona 85282 USA

By Telephone

General: 602-431-8101

Sales: & Marketing: 602-414-5109 Customer Service: 602-414-5114 Product Technical Support: 602-414-5107

Bv Fax

General: 602-431-2288

By E-mail:

Asia Sales: <u>asiasales@protekdevices.com</u>
Europe Sales: <u>europesales@protekdevices.com</u>
U.S. Sales: <u>ussales@protekdevices.com</u>
Distributor Sales: <u>distysales@protekdevices.com</u>

Customer Service: services.com Technical Support: support@protekdevices.com

ProTek Devices (Asia Pacific) Pte. Ltd.

8 Ubi Road 2, #06-19

Zervex

Singapore - 408538 Tel: +65-67488312 Fax: +65-67488313

Web

www.protekdevices.com

COPYRIGHT © ProTek Devices 2009 - This literature is subject to all applicable copyright laws and is not for resale in any manner.

SPECIFICATIONS: ProTek reserves the right to change the electrical and or mechanical characteristics described herein without notice

DESIGN CHANGES: ProTek reserves the right to discontinue product lines without notice and that the final judgement concerning selection and specifications is the buyer's and that in furnishing engineering and technical assistance. ProTek assumes no responsibility with respect to the selection or specifications of such products. ProTek makes no warranty, representation or guarantee regarding the suitability of its products for any particular purpose, nor does ProTek assume any liability arising out of the application or use of any product or circuit and specifically disclaims any and all liability without limitation special, consequential or incidental damages.

LIFE SUPPORT POLICY: ProTek Devices products are not authorized for use in life support systems without written consent from the factory.